



# **Product Specification**

Domestic Part Number	SDxxC
Overseas Part Number	SDxxC
Equivalent Part Number	SDxxC





**Bidirectional TVS Diodes** 

#### DESCRIPTION

The SDxxC Series is designed for applications requiring transient overvoltage protection capability. They are intended for use in voltage and ESD sensitive equipment such as computers, printers, business machines, communication systems, medical equipment and other applications. These devices are ideal for situations where board space is at a premium.

This series has been specifically designed to protect sensitive components which are connected to power, data and transmission lines from overvoltage caused by ESD(electrostatic discharge), CDE (Cable Discharge Events),and EFT (electrical fast transients).

#### **APPLICATIONS**

- Cell Phone Handsets and Accessories
- Microprocessor based equipment
- Personal Digital Assistants (PDA's)
- Notebooks, Desktops, and Servers
- Portable Instrumentation
- Networking and Telecom
- Serial and Parallel Ports.
- Peripherals



#### FEATURES

- IEC61000-4-2 (ESD) ±15kV (air), ±8kV (contact)
- IEC61000-4-4 (EFT) 40A (5/50ηs)
- 350 Watts Peak Pulse Power per (tp=8/20µs)
- Protects one I/O line (bidirectional)
- Low clamping voltage
- Working voltages : 3V,5V,8V,12V,15V,18V,20V,24V,36V
- Low leakage current

#### MACHANICAL DATA

- SOD-323 package
- Flammability Rating: UL 94V-0
- Packaging: Tape and Reel
- High temperature soldering guaranted:260°C/10s
- Reel size: 7 inch
- MSL 1

SDxxC

Bidirectional TVS Diodes

## **ABSOLUTE MAXIMUM RATING**

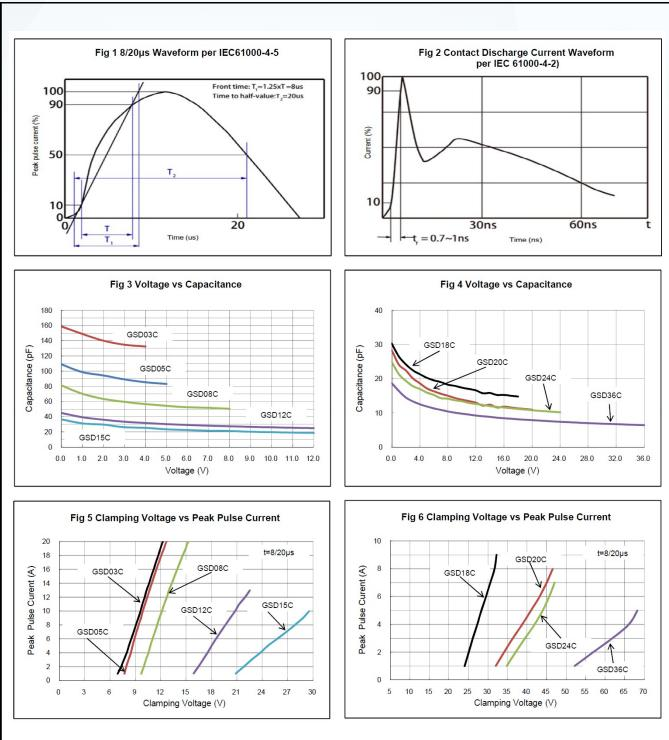
Symbol	Parameter	Value	Units
V <sub>ESD</sub>	ESD per IEC 61000-4-2 (Air) ESD per IEC 61000-4-2 (Contact)	±30 ±30	kV
P <sub>PP</sub>	Peak Pulse Power (8/20µs)	350	W
Т <sub>ОРТ</sub>	Operating Temperature	-55/+150	°C
T <sub>STG</sub>	STG Storage Temperature		°C
TL	Lead Soldering Temperature	260 (10 sec.)	°C

# **ELECTRICAL CHARACTERISTICS (Tamb=25**

PART NUMBER	DEVICE MARKING	V <sub>RWM</sub> (V) (max.)	V <sub>B</sub> (V) (min.)	Ι <sub>τ</sub> (mA)	V <sub>C</sub> @1A (V) (max.)	V <sub>C</sub> (V) (max.) (@A)	Ι <sub>R</sub> (μΑ) (max.)	C⊤ (pF) (max.)
SD03C	2A 3	3.3 4	.0	1 7	7.5 16	0.0 20 4	0 4	50
SD05C	2B 5	5.0 6	5.0 <sup>-</sup>		).8 18	.0 17 1	0 20	00
SD08C	2C 8	3.0 8	5.5 <sup>^</sup>	1	3.4 24	.0 15 2	2 12	20
SD12C	2D 1	2.0 1	3.3 ´	1	9.0 32	.0 11	7	5
SD15C	2J 1	5.0 1	6.7 1	24	4.0 38	.0 10 <sup>-</sup>	6	8
SD18C	2K 1	8.0 2	0.0	1 2	9.0 45	5.0 9	1 5	7
SD20C	2L 2	0.0 2	2.3 <sup>-</sup>	1 3	5.0 50	0.0 8	1 5	2
SD24C	2H 2	4.0 2	6.7 ´	4	3.0 52	.0 7	5	0
SD36C	2N 3	6.0 4	0.0	16	0.0 75	5.0 4.5	1 3	5

EVVOSEMI<sup>®</sup> THINK CHANGE DO

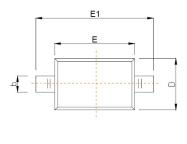
**Bidirectional TVS Diodes** 

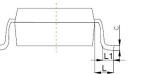


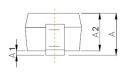
#### **ELECTRICAL CHARACTERISTICS CURVE**

Bidirectional TVS Diodes

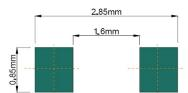
## SOD-323 PACKAGE OUTLINE DIMENSIONS







Symbol	Dimensions In Millimeters			
Symbol	Min	Max		
А		1.00		
A1	0.000	0.100		
A2	0.800	0.900		
b	0.250	0.350		
с	0.080	0.150		
D	1.200	1.400		
E	1.600	1.800		
E1	2.500	2.700		
е	1.800	2.040		
L	0.475 REF			
L1	0.250	0.400		
θ	0°	8°		



**Recommended Pad outline** 

# **Ordering information**

Order code	Package	Base qty	Delivery mode
SDxxC	SOD-323	3000	Tape and reel



# Disclaimer

EVVOSEMI ("EVVO") reserves the right to make corrections, enhancements, improvements, and other changes to its products and services at any time, and to discontinue any product or service without notice.

EVVO warrants the performance of its hardware products to the specifications applicable at the time of sale in accordance with its standard warranty. Testing and other quality control techniques are used as deemed necessary by EVVO to support this warranty. Except where mandated by government requirements, testing of all parameters of each product is not necessarily performed.

Customers should obtain and confirm the latest product information and specifications before final design, purchase, or use. EVVO makes no warranty, representation, or guarantee regarding the suitability of its products for any particular purpose, nor does EVVO assume any liability for application assistance or customer product design. EVVO does not warrant or accept any liability for products that are purchased or used for any unintended or unauthorized application.

EVVO products are not authorized for use as critical components in life support devices or systems without the express written approval of EVVOSEMI.

The EVVO logo and EVVOSEMI are trademarks of EVVOSEMI or its subsidiaries in relevant jurisdictions. EVVO reserves the right to make changes without further notice to any products herein.